# Contender

CN-24-B / CN-24-S CN-30-B / CN-30-S CN-36-B / CN-36-S



We are continually improving and modifying our product range and reserve the right to vary the specifications without prior notice. All dimensions and weights quoted are approximate and we accept no responsibility for variance. E&OE. See Graphic Templates for graphic bleed specifications.

## features and benefits:

- Easily customizable heights
- American made
- Optional 4th pole for added height
- Supplied with quality carry bag

- Standard height of 79.25"
- Quick and easy to assemble
- Lifetime warranty against all manufacturer defects

#### dimensions: Hardware Graphic Total visible area: **Base dimensions:** (with swivel foot extended) Contender Mini: Contender Mini: 23.5"w x 77.5"h 16"l x 24.5" w x 3.25" h 597mm(w) x 1969mm(h) 406mm(l) x 622mm(w) x 83mm(h) Contender Standard: Contender Standard: 29.5"w x 77.5"h 16"l x 30.5"w x 3.25"h 749mm(w) x 1969mm(h) 406mm(l) x 775mm(w) x 83mm(h) Contender Mega: Contender Mega: 35.5" w x 77.5" h 16"l x 36.5" w x 3.25" h 902mm(w) x 1969mm(h) 406mm(l) x 927mm(w) x 83mm(h) Contender Monster: Contender Monster: 47.5"w x 77.5"h 16"l x 48.5"w x 3.25"h 1207mm(w) x 1969mm(h) 406mm(l) x 1232mm(w) x 83mm(h) Total visible area with 4th pole: All bases are 4"w without swivel foot extended All Contenders will have same width dimensions listed above. The height Shipping will increase to 105" / 2667mm.

Shipping dimensions: (ships in one box) Contender Mini: 30"l x 6" w x 6"h 762mm(l) x 152mm(w) x 152mm(h)

Contender Standard: 34"l x 6"w x 6"h 864mm(l) x 152mm(w) x 152mm(h)

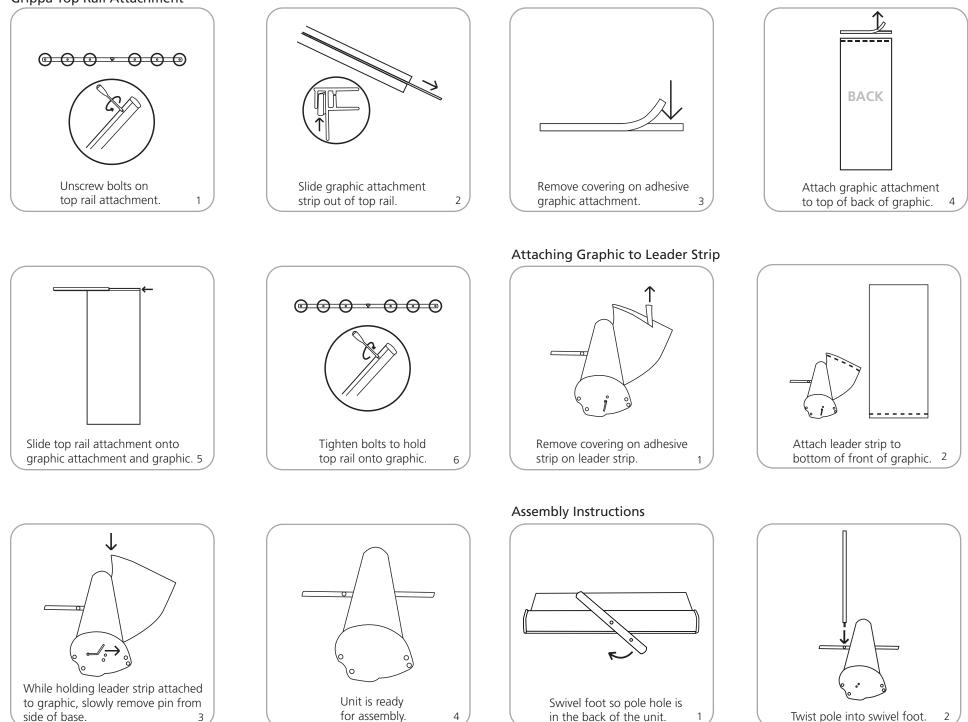
Contender Mega: 40"l x 6"w x 6"h 1016mm(l) x 152mm(w) x 152m(h)

Contender Monster: 52"l x 6"w x 5"h 1321mm(l) x 152mm(w) x 127mm(h)

## additional information:

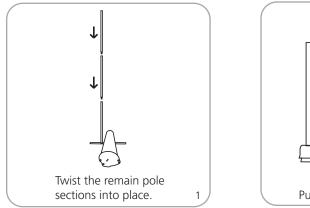
Included in kit: Top rail, base, pole set and carry bag

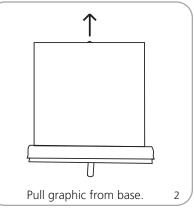
### Grippa Top Rail Attachment

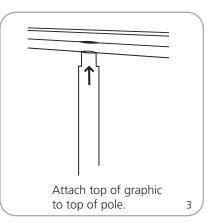


for assembly. 4

Assembly Instructions









4th Pole Attachment

